


NXAMASERI ISLAND LODGE Okavango Panhandle & Tsodilo Hills



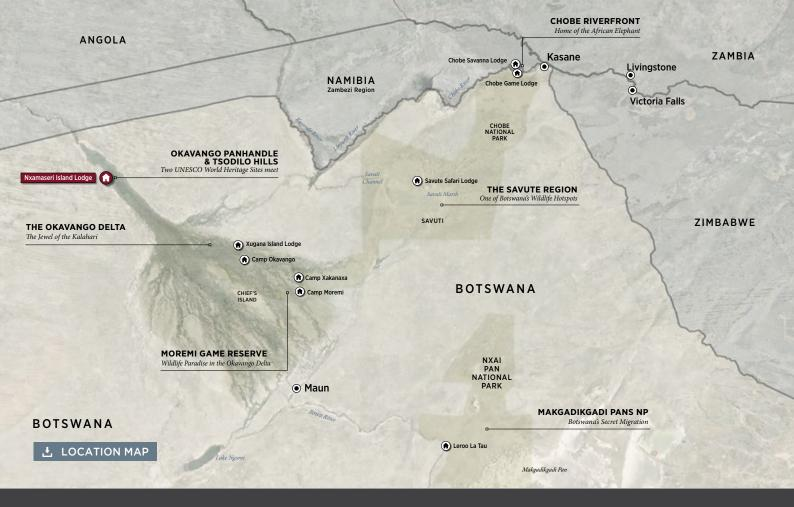


Empowering Botswana Through Tourism


CAMP OKAVANGO | NXAMASERI ISLAND LODGE | XUGANA ISLAND LODGE | CAMP MOREMI | CAMP XAKANAXA CHOBE GAME LODGE | SAVUTE SAFARI LODGE | CHOBE SAVANNA LODGE | LEROO LA TAU



f 🎔 🖸 Þ



Nxamaseri Island Lodge is a unique African experience on a private island in the permanent waters of Botswana's Okavango Panhandle. A small, exclusive lodge, it is one of the oldest in the Okavango Delta. The distinct style of Nxamaseri Island Lodge showcases the beauty of the permanent swamp that is it's home and subtly expresses the rich vibrance of the indigenous people.















| 00 | THE CAMP | | | | |
|------------------|---|--|--|--|--|
| | FACILITIES | | | | |
| ROOMS | 5 twin/double thatched chalets on teak decks 1 honeymoon chalet with large private viewing deck 1 triple chalet with a double bed and single bed ideal for families 1 family room with a double bed and two single beds for larger families | | | | |
| PILOT/GUIDE | 1 x Pilot/Guide room (not the same standard as guest rooms). | | | | |
| RATES | Fully inclusive of all meals, scheduled safari activities, local drinks (including alcoholic drinks, excluding premium brands) and park entrance fees. SA resident rates available and exclusive of drinks and activities (quoted separately). | | | | |
| DINING | Buffet style 3-course meals are served in the outdoor dining area. Private dining is available on request. | | | | |
| CAMP FIRE | Situated on the main deck with beautiful views over the Nxamaseri River. | | | | |
| SWIMMING POOL | Set in a secluded location at the lodge. | | | | |
| BAR | Fully stocked bar. | | | | |
| CURIO SHOP | Accepts cash and credit card payments. | | | | |
| LAUNDRY | Daily, inclusive laundry service available. | | | | |
| WATER | Reverse osmosis water treatment plant supplies drinking water (bottled water on request). | | | | |
| ELECTRICITY | The lodge power supply is a 220v generator that charges batteries through an inverter, allowing the lodge to have electricity 24 hours a day. Electronics can be charged at any time. | | | | |
| WI-FI | Limited Wi-Fi is available at the lodge. Wi-Fi is via remote satellite link up and constant connectivity is not guaranteed. | | | | |
| TELEPHONE | Limited communication available. The lodge has a satellite phone and radio for emergencies. | | | | |
| CHILDREN | Nxamaseri welcomes children 6 years and older. See Desert & Delta Safaris child policy for more information. | | | | |

CAMP IMAGES



ACCOMMODATION

A small, exclusive lodge with five double/twin chalets, a honeymoon chalet, triple chalet and a two-bedroom family chalet, all with en-suite bathrooms. Each of the thatched, tented chalets are set in a secluded environment within the indigenous forest with a private viewing deck. Teak walkways link the rooms to the main area of the lodge.









| | ROOM FACILITIES | | | | |
|----------------------------|---|--|--|--|--|
| RAISED DECKS | Spacious chalets set on raised teak olatform connected to the main area. | | | | |
| PRIVATE VIEWING DECK | Each chalet has a private viewing deck set beneath the indigenous forest. | | | | |
| EN-SUITE BATHROOM | En-suite showers, hand basin and toilet facilities. | | | | |
| FANS | Fans are available in all rooms - there is no air- conditioning in the rooms. | | | | |
| POWER | 220V multi adaptor plugs are available for charging photographic equipment. 24 hour power available in the room via the battery bank. | | | | |
| SAFE | A small pass-code protected safe for storing valuables. | | | | |
| FLASHLIGHT | For use in the rooms at night. | | | | |
| UMBRELLA | UMBRELLA In case of rain. | | | | |
| BATHROOM AMENITIES | A range of bathroom amenities including bio-degradable soaps, shower gels etc. | | | | |
| TEA & COFFEE FACILITIES | A small kettle with tea and coffee available. | | | | |

O CAMP IMAGES

Empowering Botswana Through Tourism



Take a boat or mokoro trip in the cool Nxamaseri waterways to relax and revitalise your soul. The channels abound with water lilies, fish and wildlife such as crocodiles, hippos, otters, swamp antelope and bird species too numerous to count.

Experience the thrill of fishing in the deep waters for tiger fish and bream.

Also take the opportunity to visit a sacred San site – Tsodilo Hills, one of Botswana's two UNESCO World Heritage Sites.

EXPERIENCE IMAGES





ACTIVITIES

| | MOTORISED BOAT SAFARIS | Guided excursions through the deeper channels and lagoons of the Okavango Panhandle in hard-bottom aluminium boats. | | | | |
|------------------|--|--|--|--|--|--|
| Ř. | MOKORO (CANOE) EXCURSIONS | Guided mokoro excursions in traditional dug out canoes. Guests experience the shallower channels and floodplains. | | | | |
| | GUIDED ISLAND WALKS | Guided walks on nearby islands, accessed by boat or mokoro, giving you the opportunity to experience the intimacy and peace of unspoiled Africa. | | | | |
| | FISHING | Fishing excursions to fish for tiger fish and bream (seasonal). Basic spinning equipment is available at the lodge. For guests interested in fly fishing they will need to bring their own equipment. | | | | |
| BIRD WATCHING | | Birding is spectacular, especially during the summer months when the migrant birds come to breed. | | | | |
| 7 | CULTURAL EXPERIENCE Not available on one night stays. | Tsodilo Hills Cultural Experience Enjoy a day tour to the Tsodilo Hills UNESCO World Heritage Site for an opportunity to see the ancient rock art of the San People as well as an opportunity to hike to the highest point in Botswana. | | | | |

TYPICAL DAY ON SAFARI

Please note the below suggested daily program is flexible based on the guests interests, travel times and availability of activities. Nxamaseri Island Lodge offers a flexible activity program, especially for guest who wish to enjoy the exceptional fishing opportunities throughout the day.

| TIME | ACTIVITY | | | | |
|---|---|--|--|--|--|
| EARLY MORNING | Guests wake up usually between 06:00 and 08:30. Tea/coffee and a continental breakfast is served in the main dining area. | | | | |
| MORNING ACTIVITY | Boat trips for fishing or birding, including a guided walk on an island if the guests would like this. An alternative is a mokoro trip in the channels and floodplains surrounding the lodge. | | | | |
| EARLY LUNCH | Usually around 11am/midday - full lunch provided on return from boat trip. | | | | |
| EARLY AFTERNOON | Siesta in room or relaxing on private decks, reading, alternatively doing a bird walk around Nxamaseri island (approx 45 mins). | | | | |
| LATE AFTERNOON | Tea is usually served around 16:00. | | | | |
| AFTERNOON ACTIVITY | Same as morning activity. | | | | |
| EARLY EVENING Pre-dinner drinks around the fire in the bar area, around 19:00 | | | | | |
| DINNER | Full dinner provided is usually served between 19:00 and 20:00. | | | | |
| For fishermen visiting us during the barbel run - this is normally an early start in the morning and guests can spend the entire day out if they choose. A packed lunch can | | | | | |

be arranged with a day's notice.

Empowering Botswana Through Tourism





ACCESS TO NXAMASERI

Nxamaseri's ideal location near the North-Western border makes it perfect for packaging together with stays in Namibia as well as other prime destinations in Botswana. Located on the western side of the Okavango Delta, in the panhandle, Nxamaseri offers a delta experience for self-drive clients entering

Botswana through Namibia's Caprivi Strip or vice versa. Nxamaseri Island Lodge is both easily accessible by road and by air with its own private airstrip.

| AIRSTRIP DETAILS | | | | | |
|------------------|--|--|--|--|--|
| NAME | FBNX | | | | |
| ALTITUDE | 3250 ft | | | | |
| GPS CO-ORDINATES | S 18 35.50 E 022 03.59 | | | | |
| RUNWAY DETAILS | 12/30 800m/18m grass | | | | |
| NOTES/CAUTION | Registered for ops of a/c with mauw of 2300kg. | | | | |

Maun

ESTIMATED FLIGHT TIMES Between Camps & Airports

| — Г | | | | | | | | | |
|-----|----|---------------|--------------------------------|----|---------------------|--------------|------------------------|--------|--|
| | 25 | Camp Okavango | | | | | | | |
| | 30 | 5 | Xugana Island Lodge | | | | | | |
| | 20 | 10 | 10 Camp Moremi / Camp Xakanaxa | | | | | | |
| | 40 | 30 | 25 | 25 | Savute Safari Lodge | | | | |
| | 30 | 45 | 45 | 40 | 50 | Leroo La Tau | | | |
| | 60 | 35 | 35 | 45 | 60 | 90 | Nxamaseri Island Lodge | | |
| | 70 | 60 | 60 | 55 | 30 | 65 | 95 | Kasane | |



Empowering Botswana Through Tourism











SELF-DRIVE DIRECTIONS

For self-drive guests Nxamaseri has a car park just off the main road where you will be picked up and transferred to the lodge by 4x4 vehicle and boat (30 - 45 minutes transfer, depending on the time of year and varying water levels).

Pick up time at the Nxamaseri Island Lodge signpost: 14h00

GPS Coords for the turnoff: 18° 38' 7.76"S ; 22° 2' 48.29"E

There is NO vehicle access to the lodge.

The Nxamaseri transfer will be waiting at the signpost from 13h45.

DRIVING FROM NAMIBIA

The turnoff is signposted with a Nxamaseri Island Lodge sign on your left.

The lodge is approx 60km (around 1 hour including the border time) south of the Namibia/Botswana border at Mohambo, down the Shakawe-Sehitwa road. The lodge is approx 40km south of the town of Shakawe. You will need to pass the left turning to the village of Nxamasere and also pass the right turn to Tsodilo Hills and carry on for 6km, looking out for the Nxamaseri Island Lodge signpost on your left, where the Nxamaseri Lodge vehicle will be waiting.

DRIVING FROM RILEY'S GARAGE (MAUN)

Driving out of Riley's, turn left, drive past Barclay's Bank to a four way stop.

Continue over the four way and past Ngami Toyota on your right and carry on with this road all the way out of town.

About 12 – 14km out of town you will pass a sign for Sitatunga Camp on your left – then you know you're on the right road. Continue on this road (approx. 90kms) until you get to Sehitwa.

At Sehitwa turn right to Shakawe/ Gumare. Drive through Tsau, Nokaneng, Gumare (fuel stop). From Gumare Nxamaseri is approximately 90km, which should take you 45 mins to 1 hour.

After Gumare pass through Etsha 6, Etsha 13, Ikoga and Sepopa. The turnoff will be approximately 19/20kms after the turning to Sepopa.

Look out for the white Nxamaseri Island Lodge sign on your right, where the vehicle will be waiting. If you reach Nxamasere village you have gone too far and need to come back approx 10km.








f 🔰 🗿 🕟 www.desertdelta.com

PLEASE NOTE: Drone use is strictly prohibited at Nxamaseri Island Lodge due to the sensitive nature of the environment in which it operates.



Empowering Botswana Through Tourism

RESERVATIONS OFFICE

TELEPHONE [+267] 680 1494 E-MAIL info@desertdelta.com

View Desert & Delta Safaris Video

MARKETING OFFICE

 TELEPHONE
 [+267] 686 1559

 E-MAIL
 marketing@desertdelta.com

 ADDRESS
 Private Bag 310,

 Maun, Botswana
 SEPTE